



* The pictures above are for reference only. The real products purchased should be considered as final.

Features

Aircraft fluid lines constitute an important system of aircraft, e.g. air conditioning system, oxygen supply, vacuum toilet, cabin pressurization, etc. Even pitot tube and static ports, which are essential for flight safety, need fluid lines for connection.

Therefore, configuration and connection of fluid lines are indispensable skills to become an aircraft maintenance technician. AT-30001 provides a complete training of fluid lines easy for operation.

- 1. The training board and aluminum frame allow roomy space for the fluid lines & fittings assembly training but are compact in size for the laboratory, ideal for group training of a topic or a few different topics simultaneously.
- 2. Tools (optional) can be placed on the iron shelves attached to the frame for easy access.
- 3. The training boards are interchangeable, to offer a realistic working environment on the airplane.
- 4. Users can freely locate the aluminum tubes and flexible hoses on the board.
- 5. The fluid lines supplied can be bended 0~180 degrees. 6. Tube Clamps, fittings, barometers, and a switch for air pressure input are also offered for users to test if leakage occurs after the completion of the assembly.

Specification

- 1. Aluminum frame (choose one)
 - AT-30091 : 1000 x 920 x 1770mm (L x W x H)
 - AT-30092 : 1000 x 1300 x 2200mm (L x W x H)
- Material : Anodized aluminum
- 2. Training board (interchangeable)



Size : 900 x 800 x 2mm (L x W x H) • Number of holes : 616

- Material : Painted Cold Rolled Iron Plate
- 3. Aircraft Grade Aluminum Tube
- 4. Hose
- 5. Hose Fittings
- 6. Flared Fittings
 - Union coupling
 - · Elbow coupling
 - Tee coupling
 - Sleeve coupling
 - Nut coupling
 - Plug Head Fitting
 - Cap Fitting

*Specifications subject to change without notice. (V.10501)

- 7. Flareless Fittings
 - Union coupling
 - Elbow coupling
 - Tee coupling
 - Sleeve coupling
 - Nut coupling
 - Plug Head Fitting
 - Cap Fitting
- 8. Aluminum Tube Clamp
- 9. Barometer Module
- 10. Stainless Ball Valve Module
- 11. L-shaped Tube Clamp Holder
- 12. L-shaped Fittings Holder

Accessories: Manual

Optional but Necessary

- 1. Air Compressor
- 2. Fluid lines & Fittings tools

Option : 1. Aluminum ladder 2. Consumable




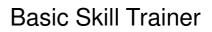
ORIENTAL TECHNOLOGY COMPANY Wholly Owned By ORIENTAL TECH DEVELOPMENT LTD. 香港九龍荔枝角青山道 688-690 號 嘉名工廠大廈 4 樓 E 座 BLOCK E, 4/F., KA MING COURT, 688-690 CASTLE PEAK ROAD LAI CHI KOK, KOWLOON, H.K. Tel: (852) 24023200 Fax: 24133100 Web Site: www.otdl.com Email: info@otdl.com



Tube and Hose model: AT-30001











Electrical Wiring model: AT-30002








Locking Device model: AT-30003


Sec	e	
	AT-30003 Locking Device-Basic Skill Trainer	
	Aviation	••••••
		• • • • • • •
		••••
	• • • • • • •	• • • •
	• • • • • • •	
		• • • • • •
	· · · <mark></mark> · · · · ·	
	· · · · · · · · · · · · · · · · · · ·	• • • • • •
	• • • • • • • •	• • • • • • • •
	• • • • • • •	• • • • • • • •
• • •	•••••••	
••••	9 • • • • • • •	
•••	• • • • • • •	
	• • • • • • •	· · · · · · · · · · · · · · · · · · ·
	••••••	
* * * * * * * * *		
	8 0 6 3 6 <u>8 5</u>	






Control Cable model: AT-30004









Sheet Metal model: AT-30005



